Riverside

info@riverside-furniture.com

Cora Occasional Tables Assembly Instructions

Made in Viet Nam

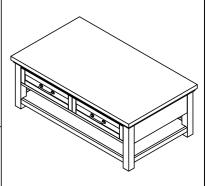
Warning:

(H)

- Be sure to check all packing material carefully for small parts, which may have come loose inside the carton during shipment.
- To prevent possible scratches and damage, this furniture **MUST BE ASSEMBLED BY TWO PEOPLE** on a soft surface such as a blanket or carpet.

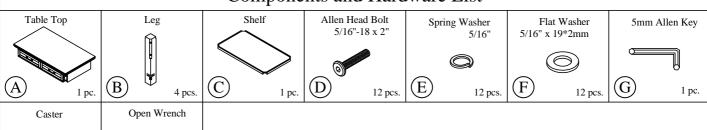
Important Use Information: We recommend using coasters, placemats and trivets when placing hot or cold containers on this item. It is also recommended to quickly cleanup any spills to minimize exposure to moisture. Doing so will prolong the life and look of the item for many years.

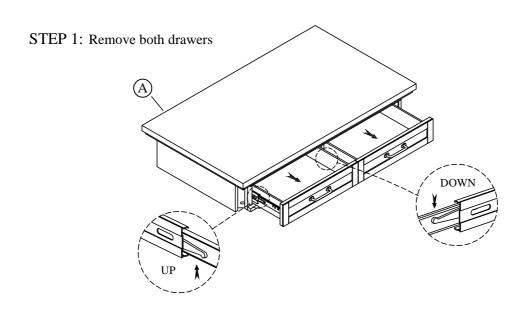
1 pc



37202 Large Cocktail Table

Components and Hardware List





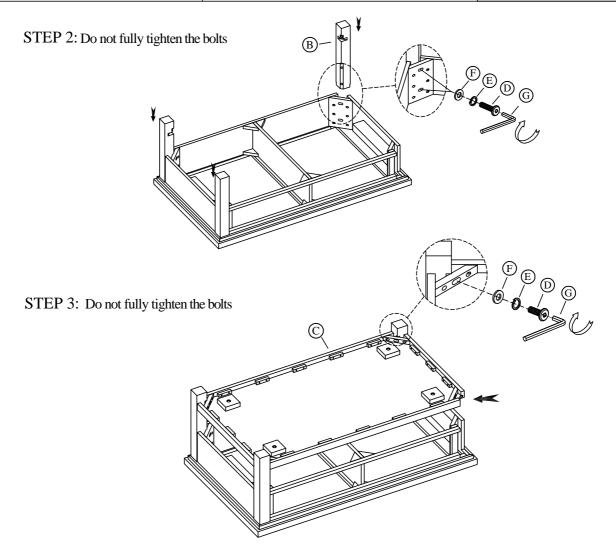
Riverside

info@riverside-furniture.com

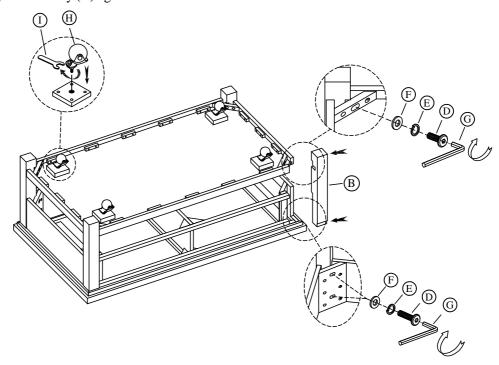
Cora Occasional Tables Assembly Instructions

Made in Viet Nam

37202 Large Cocktail Table



STEP 4: Using the Allen key (G) tighten all bolts



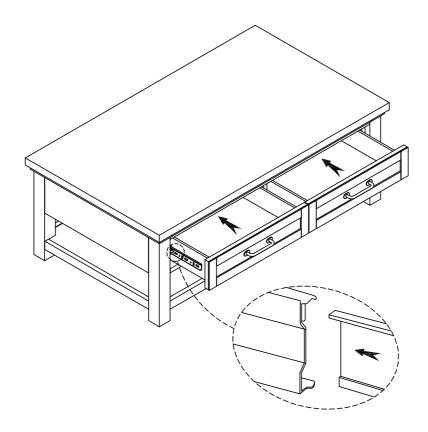


Cora Occasional Tables Assembly Instructions

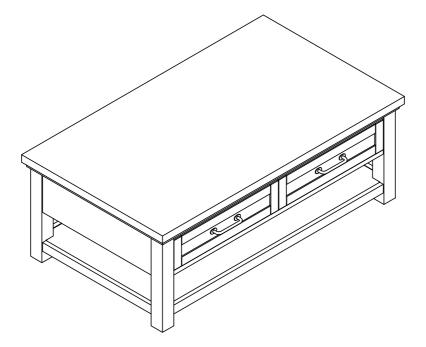
Made in Viet Nam

37202 Large Cocktail Table

STEP 5: Attach both drawers



Complete



 $\underline{\text{Note:}}$ The casters provide an element of convenient mobility, however, to prevent possible damage to some types of flooring, never roll casters on unprotected hardwood or vinyl flooring.